

ECHOGRAPH 1095Digital Ultrasonic Flaw Detector

Models 1095 BASIC 1095 DAC/TCG/AWS 1095 DGS/DAC/TCG 1095 DGS/DAC/TCG/AWS/JIS

KARL DEUTSCH

ECHOGRAPH 1095 -

The New Generation of Manual Ultrasonic Testing



The convenient transport case provides space for extensive accessories



Mobile ultrasonic inspection with the ECHOGRAPH 1095 in the practical carrying case

Packages and scope of supply

 ECHOGRAPH 1095 Basic
 1095.020

 ECHOGRAPH 1095 DAC/TCG/AWS
 1095.030

 ECHOGRAPH 1095 DGS/DAC/TCG
 1095.040

 ECHOGRAPH 1095 DGS/DAC/
 1095.040

 TCG/AWS/JIS
 1095.050

included in delivery: instrument with red protective holster, Li-ion rechargeable battery, mains/charging device and transport case

Accessories for the standard package

Carrying case incl. belt 6189.101
Replacement carrying strap 6189.103
USB cable 1657.704
eCom 95, PC software for
Windows XP/7/8 Desktop 1995.007
Spare battery pack 7.4 V; 7.6 Ah 1808.551
Charger unit for external charging

1808.531

of a spare battery

ECHOGRAPH 1095 -

High-tech meets comfort: Ultrasonic Testing made simple

Besides the proven qualities of its predecessor model the new ultrasonic flaw detector ECHOGRAPH 1095 features time corrected gain and backwall echo attenuation. It is the ideal instrument for manual ultrasonic testing: digital, high-contrast and comfortable in practical applications. It is reliable and sturdy and thus can be used outdoors or in rough industry environment.

The ECHOGRAPH 1095 ...

- is lightweight (only 2 kg) and easy to handle
- is equipped with a very large and high-contrast TFT colour display (7" diagonal, resolution 800 x 480 pix) with automatic brightness control and a large viewing angle
- guides the user safely and self-explanatorily through the applications by means of its plain text menu
- ensures extremely simple and complete adjustment with its user guidance
- supports the operator during probe handling and instrument adjustment (DAC, TCG, AWS, DGS, JIS, ...)
- · offers direct access to all important key functions
- displays up to 6 measured values in large digits
- is equipped with 3 monitors to measure amplitude and time-of-flight, as well as 3 associated control lamps on the front panel for monitoring threshold values
- enables to show reference echoes and to record echo dynamics
- enables simple freezing and storaging of A-scans
- allows to move all 3 monitor gates in "freeze" mode and recalculates the displayed measured values accordingly
- comes with a convenient text editor which enables the storage of each data set with an individual file name
- contains a probe data base for easy entering of probe data, even for third-party probes
- displays all functions in plain text on the screen, in addition to the 6 function keys
- permits selection of the pulse repetition frequency (PRF) from 10 Hz up to 5000 Hz: low PRF to avoid ghost echoes, and high PRF for high testing speed in case of automated testing
- saves all data, e.g. screenshots as BMP files or series of measurements as CSV files, on a removable 8 GB SD flash card

- evaluates the time-of-flight between transmitter pulse and an echo within the monitor gate
- measures the wall thickness between echoes of two monitors, either between echo peaks, edges or zero crossings
- provides 0.01 mm indication accuracy in echoecho-mode
- allows evaluation also on curved surfaces (e.g. pipes)
- provides a VGA output for external monitors
- is delivered with a colour rubber protective holster to avoid sliding and for additional protection
- offers a separate adjustable gain in the third monitor, e.g. for individual backwall echo attenuation
- has an adjustable square pulser with a pulse width automatically adapted to the frequency of the probe when it is loaded, but which can be changed manually as well
- features digital filters for optimal adaption to the probe
- is dust-proof and provides protection against water jets according to IP65

The ECHOGRAPH 1095 available in 4 versions: 1095 Basic 1095 DAC/TCG/AWS

1095 AVG/DAC/TCG 1095 AVG/DAC/TCG/AWS/JIS

Additional options available upon request:

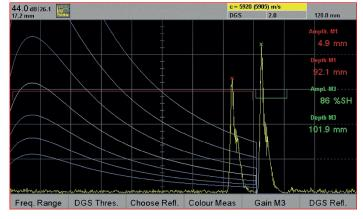
- Matrix memory
- TOFD
- B-scan

Operating the ECHOGRAPH 1095

The powerful ultrasonic flaw detector features 3 monitors for amplitude and time-of-flight measurement and 3 associated status lamps on the front panel for monitoring of threshold levels. The very compact instrument (54 mm case depth) provides fast digital ultrasonic electronics with a high sampling rate and pulse repetition frequencies up to 5000 Hz.

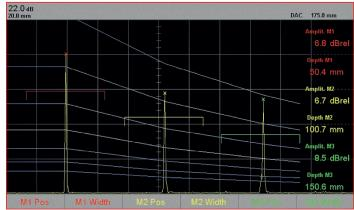
A convenient user guidance supports less-trained UT inspectors, also during probe handling and instrument adjustment: Simply activate the wizard and follow the instructions on the screen. Even difficult evaluation procedures for defect sizing (DAC/TCG, JIS, AWS and DGS) are carried out almost automatically.





Echo evaluation DGS method (option):

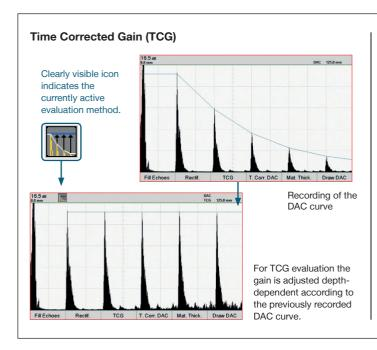
- Not restricted to special probes (DGS curve is calculated within the instrument)
- Visualisation of the reference DGS curve
- Defect size (FBH = flat bottom hole) is directly shown
- DGS with KARL DEUTSCH TR probes
- Indication of up to 6 additional threshold curves

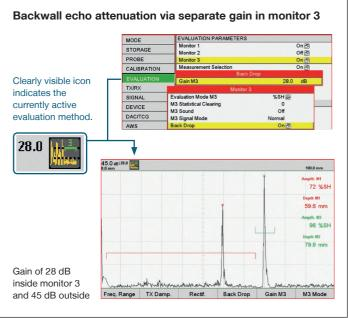


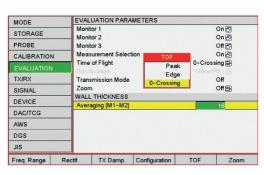
Echo evaluation DAC method (option): Reference line method (EN 1330-4)

- Optical and acoustical alarm when exceeding or dropping below the curve
- Indication of up to 6 threshold curves
- DAC support points can be manually added, shifted and deleted (up to 16 points)
- Calculation of time corrected gain (TCG) from the DAC curve

Extensive Functions Application Examples





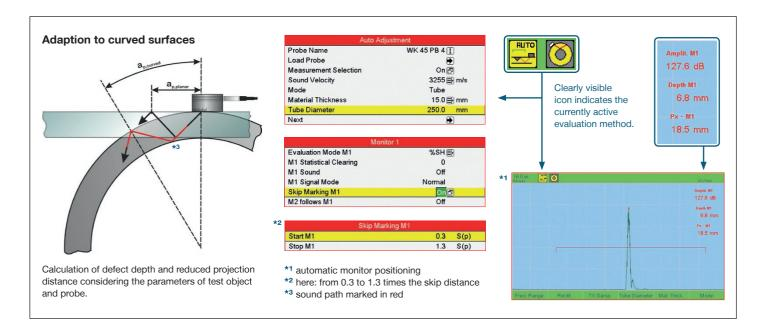




Wall thickness measurement

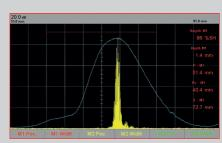
Precise wall thickness measurement between zero crossings with averaging and min/max storage (e.g. for corrosion mapping)

Current wall thickness value: |M1 - M2| Lowest wall thickness value: |M1 - M2| min Highest wall thickness value: |M1 - M2| max



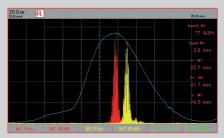
ECHOGRAPH 1095 Additional Features

Technical Data

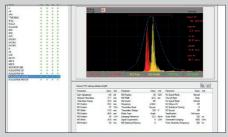


Envelope Curve:

For evaluation of the echo dynamics the envelope curve can be recorded.



Reference Curve: Stored data can be used as reference curve. Thus, in case of repeated testing, the current result can be directly compared with the previous measurement.



Data Storage:

All data records are stored on a removable 8 GB SD flash card. Screenshots are saved as BMP files and measurement values as CSV files. Test reports can be easily created in a comfortable way with our eCom 95 software.

... overview of more features of the ECHOGRAPH 1095

- Rugged metal housing with rubber protective holster for rough environmental conditions
- · Continuously adjustable stand with anti-slide coating
- Selectable screen colours for A-scan
- Antireflective protective glass
- USB interface
- Three optical indicators and an acoustical alarm output
- Energy saving mode in battery operation
- Built-in Li-ion-rechargeable battery (built-in charging processor); charging of the battery also during test if connected to the mains power supply
- Easily exchangeable battery
- Use of SD flash cards up to 32 GB
- Update resp. upgrade via SD flash card and/or via unlock code
- Specifications acc. to EN 12668-1

Screen	
Screen type	 colour TFT LC display, transmissive LED background illumination (with automatic adaption to the ambient light)
Screen size	152.4 mm x 91.44 mm
Resolution	800 x 480 pixel, 256 colours
A-scan size	152 mm x 76.2 mm
Scaling	generated electronically
Scale division	coarse: 10-fold horizontal, 5-fold vertical fine: 25-fold horizontal

A-Scan Representation	and Digitizing
Image refresh frequency	60 Hz
A-scan representation	 normal display filled echoes frozen echo dynamics curve (envelope curve) zoom across monitor 1 and monitor 2 TOFD (on request) B-scan (on request) Reference curve
BE	The second secon

RF representation	with zero crossing measurement
Rectification	full wave, positive, negative
Suppression	adjustable: 0 – 99 % screen height in 1 % steps (linear)
Zoom	monitor range (monitors 1 and 2)

Measuring Ranges	
Time-base range	0.5 – 17760 mm steel
Sound velocity	200 - 15000 m/s in 1 m/s steps
Pulse shift	0 – 3000 mm in 0.1 mm steps
Linearity of time base	± 0.5 % of screen width
Pulse repetition frequency	10 – 5000 Hz, for square wave pulser up to 1000 Hz (automatic optimization [Auto High, Auto Low] or manual adjustment)
Trigger	internal, external, 1st echo

Transmitter	
Transmitter type	square wave pulser
Transmission voltage	60 – 320 V
Pulse width	30 – 5000 ns in 10 ns steps
Transmitter damping	50, 75, 220, 1000 [Ω]

Receiver	
Frequency ranges	LP 0.2 – 2 MHz, 2 MHz, 4 MHz, 5 MHz Broadband 1.3 – 14 MHz, 10 MHz HP 4.9 – 22 MHz
Adjustable gain	110 dB in 0.1/1/2/6/12 dB steps

CSV

BMP

Data format

Image format

Echo Evaluation, Flaw Size Determination

Technical Data (continued)

Display of echo height

- % screen height (%SH)
- dBrel (DGS, DAC, TCG, JIS, AWS versions)
- dBabs
- indication rating acc. to AWS D1.1/1.1M
- region of echo height acc. to JIS Z3060-2002
- mmFBH (DGS option)

Display of time of flight

- sound path
- depth, projection distance and reduced projection distance
- resolution 0.1 mm

Display of wall thickness / sound velocity

- wall thickness measurement: 0.01 mm resolution (optional display of sound velocity to a given wall thickness)
- min/max wall thickness

Inputs and Outputs	
Probe connector	2 x LEMO 1
USB interface	LEMO-B, 4 pin (adapter cable with USB type A)
VGA output	standard VGA socket (15 pin D-Sub)
Trigger input/output	LEMO-1B, 10 pin: TTL level (5V), low active

Options	
AWS	AWS D1.1
DAC/TCG	max. 16 points, TCG 40 dB dynamic range
DGS	backwall, flat bottom hole or side drilled hole as reference
JIS	JIS Z3060
TOFD/B-Scan	on request
Matrix memory	on request

Monitor	
Number of monitors	3
Response time	with pulse repetition frequency (max. 5000 Hz)
Operation modes	normal, inverse, off
Setting range	 monitor start: 0 – 20000 mm in 0.1 mm steps monitor width: 0 – 3000 mm in 0.1 mm steps
Positioning	 independent manual adjustment coupling of monitor 1 and monitor 2 automatic positioning depending on the skip distance for angle beam probes
Visual indication	3 LED's on front panel
Acoustical indication	alarm sound

Further Features	
Measuring units	switchable mm, inch
Date and time	built-in real-time clock
Languages	English, German, further languages on request
Permissible temperatures: Operation (with batteries/ storage temperature)	-10 °C to +50 °C / -20 °C to +60 °C

Power Supply	
Mains operation	via mains power supply (article no. 1808.503) • 100 - 240 VAC, 50 - 60 Hz • output: 12 VDC, 4 A • permissible operating temperature: 0 °C to +50 °C
Battery operation	approx. 9.5 hrs (at factory settings) with built-in Li-ion rechargeable battery
Power saving mode	on / off
Automatic switch-off	in case of low voltage of mains or battery

Dimensions and Weight	
Dimensions (H x W x D)	138 mm x 249 mm x 52 mm without protective holster 149 mm x 262 mm x 54 mm with protective holster
Weight	• 2.0 kg (with Li-ion battery and protective holster)

KARL DEUTSCH Prüf- und Messgeraetebau GmbH + Co KG Otto-Hausmann-Ring 101 · 42115 Wuppertal · Germany Phone (+49-202) 7192-0 · Fax (+49-202) 71 49 32 info@karldeutsch.de · www.karldeutsch.de

DIN EN ISO 9001 certified